

Welcome Home

As day turns to dusk, journey home to the beautiful Royalgreen. 285 exquisite freehold homes along Anamalai Avenue, just off Bukit Timah Road in prime District 10. The exclusive residential enclave is surrounded by low-rise private houses. You'll see neighbours going for an evening jog or walking their pampered pooches, enjoying the lush, tranquil surrounds.

Site Plan Roof Plan





Artist's Impression

Artist's Impression

FACILITIES

- 1 Arrival Lounge
- 2 Forest Grove Courtyard
- Central Green
- 4 Play Deck
- 6 Children's Playground
- 6 BBQ Pavilion

- Poolside BBQ Pavilion
- 8 Spa Pool
- 9 Pool Deck
- 10 50m Lap Pool
- 11 Canopy Deck
- 12 Children's Pool
- 13 Clubhouse
 - a. Function Room
 - b. Party Room
 - c. Reading Room
 - d. Children's Indoor Play Area

 - f. Party Deck
 - g. Changing Rooms & Steam Rooms

ROOF

- 14 Reflexology Deck
- 15 Meditation Pavilion
- 16 Outdoor Fitness Area
- 17 Recreational Tennis Court
- 18 Gourmet Pavilion
- 19 Hammock Garden Deck

OTHERS

- 20 Garden Pavilion
- 21 Swing Garden Deck
- Water Tank
- B Bridge
- Pedestrian Gate 2

Guard House

BC Bin Centre

Sub-station

Ventilation Shaft

Pedestrian Gate 1

- Bulk Meter Genset
- Transformer Room
- Bridge Above

Unit Distribution

Type B Type BP Type BS Type BG
2-Bedroom Premium 2-Bedroom + Study 2-Bedroom + Guest

BLOCK 2

UNIT	01	02	03	04	05	06	07	08
05	BP-1(h)	B-2(h)	B-2(h)	B-1(h)	BP-1(h)	CS-2(h)	BS-2(h)	BP-1(h)
04	BP-1	B-2	B-2	B-1	BP-1	CS-2	BS-2	BP-1
03	BP-1	B-2	B-2	B-1	BP-1	CS-2	BS-2	BP-1
02	BP-1	B-2	B-2	B-1	BP-1	CS-2	BS-2	BP-1
01	BP-1(p)	B-2(p)	BG-3(p)	-	BP-1(p)	CS-2(p)	BS-2(p)	BP-1(p)

BLOCK 2A

UNIT	09	10	11	12	13	14
05	BP-1(h)	BS-2(h)	CS-1(h)	CS-1(h)	BS-2(h)	BP-1(h)
04	BP-1	BS-2	CS-1	CS-1	BS-2	BP-1
03	BP-1	BS-2	CS-1	CS-1	BS-2	BP-1
02	BP-1	BS-2	CS-1	CS-1	BS-2	BP-1
01	BP-1(p)	BS-2 (p)	BG-1(p)	BG-2(p)	BS-2(p)	BP-1(p)

BLOCK 2B

UNIT	15	16	17	18	19	20	21	22
05	BP-1(h)	BS-2(h)	CS-2(h)	B-1a(h)	BP-1a(h)	BS-2a(h)	B-2(h)	BP-1(h)
04	BP-1	BS-2	CS-2	B-1a	BP-1a	BS-2a	B-2	BP-1
03	BP-1	BS-2	CS-2	B–1a	BP-1a	BS-2a	B-2	BP-1
02	BP-1	BS-2	CS-2	B-1a	BP-1a	BS-2a	B-2	BP-1
01	BP-1(p)	BS-2(p)	-	DS-1a(p)	BP-1a(p)	BS-2a(p)	B-2(p)	BP-1(p)

BLOCK 2C

UNIT	23	24	25	26	27	28
05	BS-1(h)	CS-2(h)	CS-2a(h)	BP-1a(h)	DP-1(h)	DP-1(h)
04	BS-1	CS-2	CS-2a	BP-1a	DP-1	DP-1
03	BS-1	CS-2	CS-2a	BP-1a	DP-1	DP-1
02	BS-1	CS-2	CS-2a	BP-1a	DP-1	DP-1
01	BS-1(p)	CS-2(p)	CS-2a(p)	BP-1a(p)	C-3(p)	DP-1(p)

BLOCK 2D

UNIT	29	30	31	32	33	34
05	DP-1a(h)	DP-1(h)	BP-1(h)	CS-2(h)	BS-2(h)	BS-1(h)
04	DP-1a	DP-1	BP-1	CS-2	BS-2	BS-1
03	DP-1a	DP-1	BP-1	CS-2	BS-2	BS-1
02	DP-1a	DP-1	BP-1	CS-2	BS-2	BS-1
01	DP-1a(p)	C-3(p)	BP-1(p)	CS-2(p)	BS-2(p)	BS-1(p)

Type CType CSType DPType DS3-Bedroom4-Bedroom Premium4-Bedroom + Study

BLOCK 6

UNIT	35	36	37	38	39	40	41	42
05	BP-1(h)	C-1(h)	C-2(h)	BP-1(h)	B-1(h)	CS-2(h)	C-2(h)	BP-1(h)
04	BP-1	C-1	C-2	BP-1	B-1	CS-2	C-2	BP-1
03	BP-1	C-1	C-2	BP-1	B-1	CS-2	C-2	BP-1
02	BP-1	C-1	C-2	BP-1	B-1	CS-2	C-2	BP-1
01	BP-1(p)	C-1(p)	C-2(p)	BP-1(p)	DS-1(p)	-	C-2(p)	BP-1(p)

BLOCK 6A

UNIT	43	44	45	46	47	48	49	50
05	BS-1(h)	C-2(h)	CS-2(h)	B-1a(h)	BP-1(h)	C-2(h)	C-2(h)	BS-1(h)
04	BS-1	C-2	CS-2	B–1a	BP-1	C-2	C-2	BS-1
03	BS-1	C-2	CS-2	B–1a	BP-1	C-2	C-2	BS-1
02	BS-1	C-2	CS-2	B–1a	BP-1	C-2	C-2	BS-1
01	BS-1(p)	C-2(p)	DS-1a(p)	-	BP-1(p)	C-2(p)	C-2(p)	BS-1(p)

BLOCK 6B

UNIT	51	52	53	54	55	56	57	58
05	BS-1(h)	C-2(h)	CS-2(h)	B-1(h)	BP-1(h)	C-2(h)	B-2(h)	BS-1(h)
04	BS-1	C-2	CS-2	B-1	BP-1	C-2	B-2	BS-1
03	BS-1	C-2	CS-2	B-1	BP-1	C-2	B-2	BS-1
02	BS-1	C-2	CS-2	B-1	BP-1	C-2	B-2	BS-1
01	BS-1(p)	C-2(p)	DS-1(p)	-	BP-1(p)	C-2(p)	B-2(p)	BS-1(p)

BEDROOM 2-Bedroom TYPE B - 1a (h) **BEDROOM** TYPE B - 1a TYPE B - 1a (h) Type B–1a Type B-1a(h) **BEDROOM** TYPE B - 1a (h) TYPE B - 1a `_:>-<: BALCONY BALCONY AC LEDGE AC LEDGE TYPE B - 1 (h) TYPE B - 1a TYPE B - 1 (h) Type B-1(h) Type B-1 TYPE B - 1 (h) TYPE B - 1 BALCON BALCONY AC LEDGE AC LEDGE TYPE B TYPE B - 1 |||\/|\/|| TYPE B Fridge Shoe Cabinet Washer cum Dryer Storage All plans are subjected to amendents as may be approved by the relevant authorities. Floor areas are approximate meas Type B–1a(h) Type B–1a st Type B–1(h) Type B–1 59 sq m / 635 sq[®]ft 64 sq m / 689 sq ft 64 sq m / 689 sq ft 59 sq m / 635 sq ft Inclusive of 11 sq m Balcony & 3 sq m AC Ledge Inclusive of 6 sq m Balcony & 3 sq m AC Ledge Inclusive of 6 sq m Balcony & 3 sq m AC Ledge jested to ame Block 2B Block 2B Block 2 #02-18 to #04-18 #02-04 to #04-04 #05-18 #05-04 Block 6A Block 6 Block 6 Block 6A #02-46 to #04-46 #02-39 to #04-39 * #05-39 * #05-46

BEDROOM TYPE B - 2(p) *mirror image BLOCK 2 TYPE B - 2(h) Type B-2 TYPE B - 2 Fridge Shoe Cabinet Washer cum Drye Type B-2(p)67 sq m / 721 sq ft Inclusive of 10 sq m PES & 3 sq m AC Ledge Block 2 #01-02 * Block 2B #01-21 Block 6B #01-57

Type B–2(p)

2-Bedroom BEDRO

BEDROOM Type B-2(h) TYPE B - 2(p)

*mirror image BLOCK 2

HPE BIMINE(h)

TYPE B - 2

*mirror image BLOCK 2

TYPE B - 2(

TYPE B - 2

Type B-2

67 sq m / 721 sq ft 66 sq m / 710 sq ft Inclusive of 10 sq m Balcony & 3 sq m AC Ledge Inclusive of 9 sq m Balcony & 3 sq m AC Ledge

Storage Distribution Board

Type B-2(h)

#05-21

#05-57

Block 2 Block 2 #02-02 to #04-02 * #05-02 * #05-03 #02*03 to #04-03 Block 2B

Block 2B #02-21 to #04-21 Block 6B

Block 6B

#02-57 to #04-57

* Mirror Image

Block 6B

#02-54 to #04-54

approximate me Block 6B

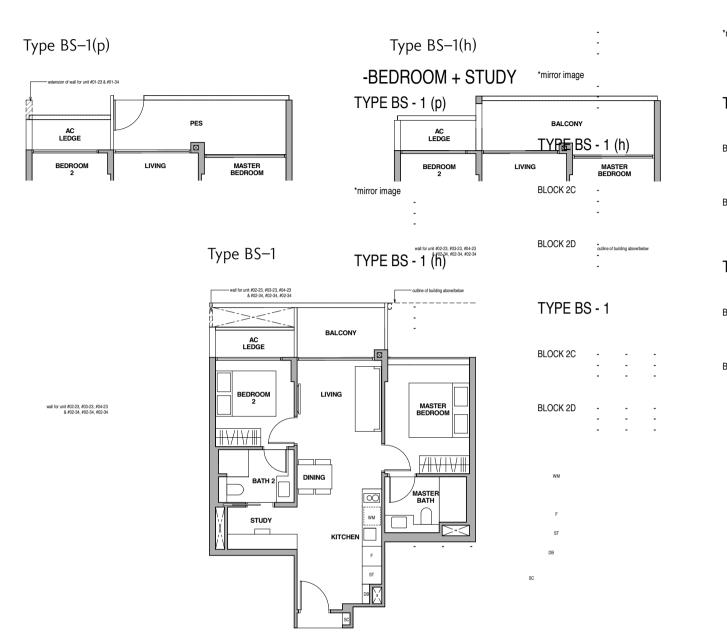
#05-54

All plans are subject to change as may be required or approved by the relevant authorities. All floor areas are approximate measurements only and are subject to final survey. The balcony

TYPE BP - 1 (p) TYPE BP - 1 (p) BLOCK 2 BLOCK 2 2-Bedroom Premium 2-Bedroom Premium BLOCK 6 BLOCK 6 *mirror image BLOCK 2 BLOCK 2 Type BP-1(p) Type BP-1(h) Type BP-1a(p) BLOCK 6 **BEDROOM PREMIUM** BLOCK 6 **BEDROOM PREMIUM** TYPE BP - 1a (p) TYPE BP - 1 (h) ... TYPE BP - 1 (p) TYPE BP - 1 (h) **BEDROOM PREMIUM** AC LEDGE AC LEDGE AC LEDGE BLOCK MASTER BEDROOM MASTER BEDROOM BLOCK 2D TYPE BP - 1a (p) BLOCK 6 *mirror image Type BP-1a(h) TYPE BP - 1a (h) BLOCK 2 Type BP-1 *mirror image BLOCK 6 -38, #01 TYPE BP - 1a (h) TYPE BP - 1 PE BP - 1 (h) TYPE BP - 1 BLOCK 2C AC LEDGE TYPE BP - 1a (h) AC LEDGE BEDROOM BLOCK 2C TYPE BP - 1a BLOCK 2D BLOCK 2D BLOCK 2C -Type BP 48** TYPE BP - 1a /||\/|\/| BLOCK 2C TYPE BP - 1a BALCONY AC LEDGE BLOCK 2C : : BLOCK 2C - - -Fridge Shoe Cabinet Fridge Shoe Cabinet Storage Distribution Board Storage Washer cum Dryer Distribution Board Washer cum Drye Type BP–1(p) Type BP-1(h) Type BP-1 Type BP–1a(p) Type BP–1a(h) Type BP-1a 62 sq m / 667 sq ft 67 sq m / 721 sq ft 62 sq m / 667 sq ft Inclusive of 11 sq m PES & 3 sq m AC Ledge Inclusive of 11 sq m Balcony & 3 sq m AC Ledge Inclusive of 6 sq m Balcony & 3 sq m AC Ledge Inclusive of 11 sq m PES & 3 sq m AC Ledge Inclusive of 11 sq m Balcony & 3 sq m AC Ledge Inclusive of 6 sq m Balcony & 3 sq m AC Ledge Block 2B Block 2B Block 2B Block 2 Block 6 Block 2 Block 6 Block 2 Block 6 #01-01 #01-35 #05-01 #05-35 #02-01 to #04-01 #02-35 to #04-35 #02-19 to #04-19 #01-05 #01-38 * #05-05 #05-38 * #02-05 to #04-05 #02-38 to #04-38 * Block 2C Block 2C Block 2C #01-08 #01-42 #05-08 #05-42 * #02-08 to #04-08 * #02-42 to #04-42 * #01-26 * #05-26 * #02-26 to #04-26 * Block 2A Block 6A Block 2A Block 6A Block 2A Block 6A #01-09 #01-47 #05-09 #05-47 #02-09 to #04-09 #02-47 to #04-47 #01-14 * #05-14 * #02-14 to #04-14 * Block 6B Block 6B Block 6B Block 2B #02-55 to #04-55 Block 2B #05-55 Block 2B #01-55 #02-15 to #04-15 #01-15 #05-15 #02-22 to #04-22 * #01-22 #05-22 * Block 2D Block 2D Block 2D #05-31 #02-31 to #04-31 #01-31 * Mirror Image * Mirror Image All plans are subject to change as may be required or approved by the relevant authorities. All floor areas are approximate measurements only and are subject to final survey. The balcony

-BEDROOM + STUDY

-BEDROOM + STUDY TYPE BS - 1 (p)



Type BS–1(p)	Type BS-1(h)	Type BS-1
'2 sq m / 775 sq ft	72 sq m / 775 sq ft	67 sq m / 721 sq ft
nclusive of 11 sq m PES	Inclusive of 11 sq m Balcony	Inclusive of 6 sq m Balcony
3 sq m AC Ledge	& 3 sq m AC Ledge	& 3 sq m AC Ledge
Block 2C	Block 2C	Block 2C
#01-23	#05-23	#02-23 to #04-23
slock 2D	Block 2D	Block 2D
±01-34 *	#05-34 *	#02-34 to #04-34 *
Block 6A	Block 6A	Block 6A
±01-43	#05-43	#02-43 to #04-43
±01-50 *	#05-50 *	#02-50 to #04-50 *
Block 6B	Block 6B	Block 6B
191-51	#05-51	#02-51 to #04-51
191-58 *	#05-58 *	#02-58 to #04-58 *


Fridge Shoe Cabinet Washer cum Dryer

2-Bedroom + Study 10122 A 10134

* Mirror Image All plans are subject to change as may be required or approved by the relevant authorities. All floor areas are approximate measurements only and are subject to final survey. The balcony

Storage Distribution Board

TYPE BS - 1 (p) *mirror image TYPE BS - 1 (h) BLOCK 2C BLOCK 2D TYPE BS - 1 BLOCK 2C BLOCK 2D



2-Bedroom + Study

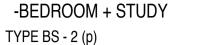
-BEDROOM + STUDY

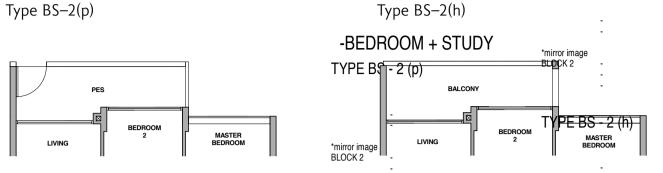
TYPE BS - 2 (p)

*mirror image BLOCK 2

BLOCK 2D

TYPE BS - 2



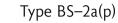


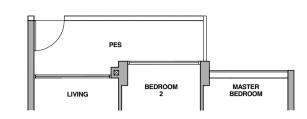
TYPE BS - 2 (h)

TYPE BS - 2 (h) Type BS-2 BLOCK 2D

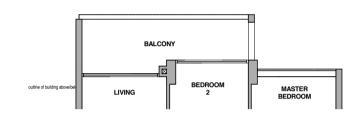
> TYPE BS - 2 BAI CONY BLOCK 2D TYPE BS - 2

2-Bedroom + Study

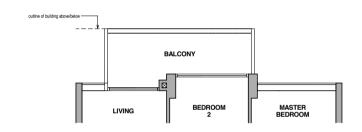




Type BS-2a(h)



Type BS-2a



-BEDROOM + STUDY TYPE BS - 2a (p)

-BEDROOM + STUDY

TYPE BS - 2a (p) -BEDROOM + STUDY

TYPE BS - 2a (p)

TYPE BS - 2a (h)

TYPE BS - 2a (h)

TYPE BS - 2a (h)

TYPE BS - 2a

TYPE BS - 2a

TYPE BS - 2a · ·

Fridge Shoe Cabinet Washer cum Drye

Storage Distribution Board

Block 2B

Inclusive of 10 sq m Balcony & 4 sq m AC Ledge

Type BS-2(p) 77 sq m / 829 sq ft

Fridge Shoe Cabinet Washer cum Dryer

Block 2D

#01-33 *

* Mirror Image

Type BS-2(h) 77 sq m / 829 sq ft Inclusive of 10 sq m PES & 4 sq m AC Ledge Inclusive of 10 sq m Balcony & 4 sq m AC Ledge

Block 2D

#05-33 *

Block 2 #05-07 Block 2A Block 2A #01-10 #05-10 #01-13 * #05-13 * Block 2B Block 2B #01-16 #05-16

Inclusive of 9 sq m Balcony & 4 sq m AC Ledge Block 2 #02-07 to #04-07 * Block 2A #02-10 to #04-10 #02-13 to #04-13 * Block 2B #02-16 to #04-16

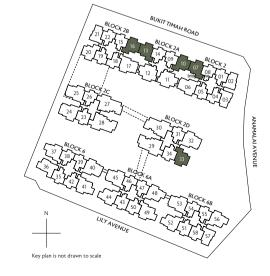
Block 2D

#02-33 to #04-33 *

Storage Distribution Board

Type BS-2

76 sq m / 818 sq ft



Type BS-2a(p) 77 sq m / 829 sq ft Inclusive of 10 sq m PES & 4 sq m AC Ledge

Block 2B

#01-20

Type BS-2a(h) Type BS-2a 77 sq m / 829 sq ft

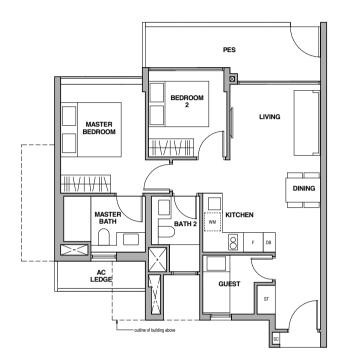
76 sq m / 818 sq ft Inclusive of 9 sq m Balcony & 4 sq m AC Ledge

Block 2B #02-20 to #04-20

All plans are subject to change as may be required or approved by the relevant authorities. All floor areas are approximate measurements only and are subject to final survey. The balcony

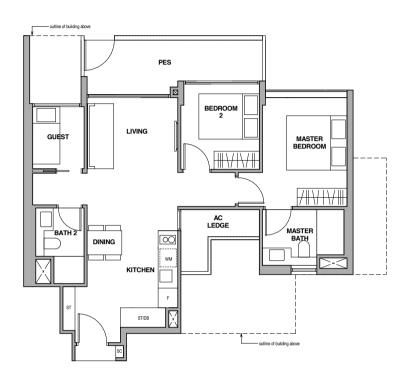
BEDROOM + GUEST TYPE BG - 2 (p)

Type BG-1(p)



BEDROOM + GUEST TYPE BG - 1 (p)

Type BG-2(p)



Fridge Shoe Cabinet Washer cum Dryer

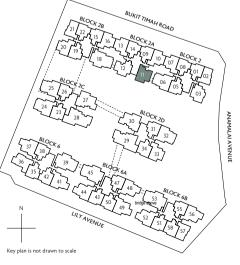
Storage Distribution Board

Storage Distribution Board

Type BG-1(p)

76 sq m / 818 sq ft Inclusive of 11 sq m PES & 3 sq m AC Ledge

Block 2A



* Mirror Image

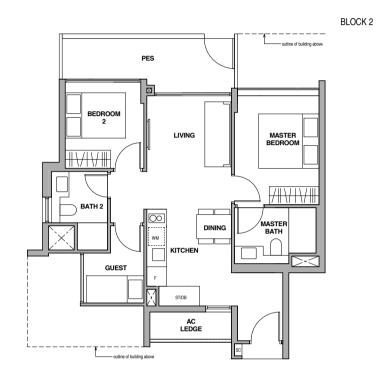
Type BG–2(p) 80 sq m / 861 sq ft Inclusive of 11 sq m PES & 4 sq m AC Ledge Block 2A

All plans are subject to change as may be required or approved by the relevant authorities. All floor areas are approximate measurements only and are subject to final survey. The balcony

All plans are subject to change as may be required or approved by the relevant authorities. All floor areas are approximate measurements only and are subject to final survey. The balcony

2-Bedroom + Guest





Type BG-3(p)

 Fridge
 F

 Shoe Cabinet
 SC
 Storage
 ST
 0
 1
 3

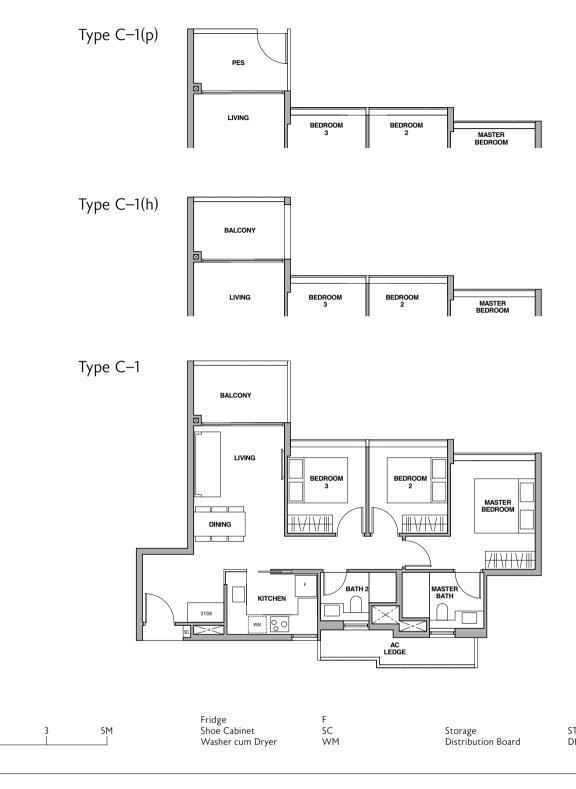
 Washer cum Dryer
 WM
 Distribution Board
 DB
 L
 L
 L

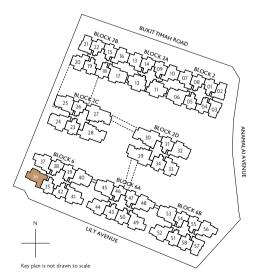
Type BG-3(p)

75 sq m / 807 sq ft Inclusive of 10 sq m PES & 3 sq m AC Ledge

Block 2 #01-03







Type C-1(p)

86 sq m / 926 sq ft Inclusive of 6 sq m PES & 6 sq m AC Ledge

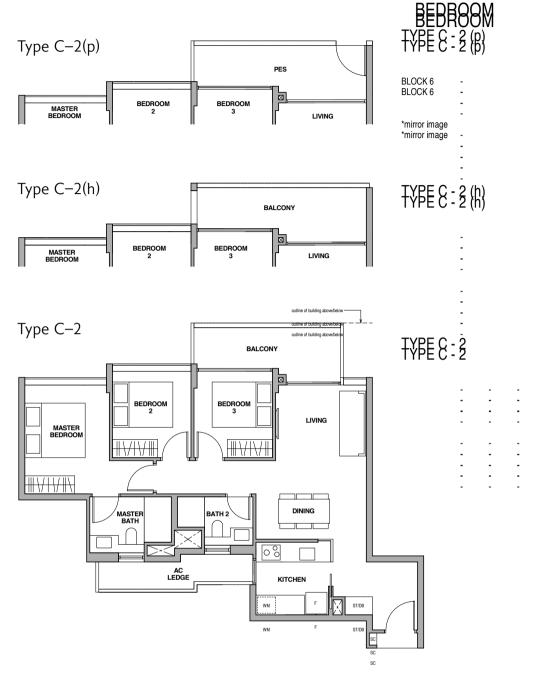
Block 6 #01-36

Type C-1(h)

86 sq m / 926 sq ft Inclusive of 6 sq m Balcony & 6 sq m AC Ledge

Block 6 #05-36 Type C-1 86 sq m / 926 sq ft Inclusive of 6 sq m Balcony & 6 sq m AC Ledge

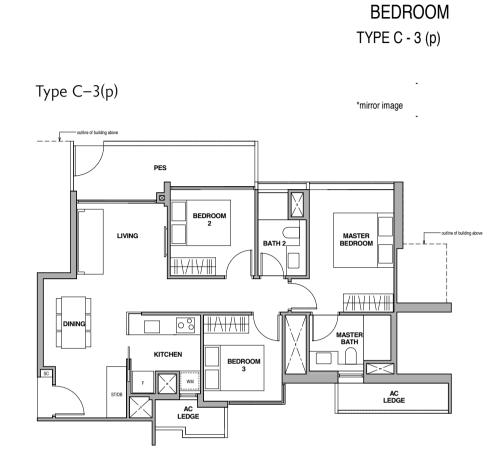
Block 6 #02-36 to #04-36 3-Bedroom 3-Bedroom



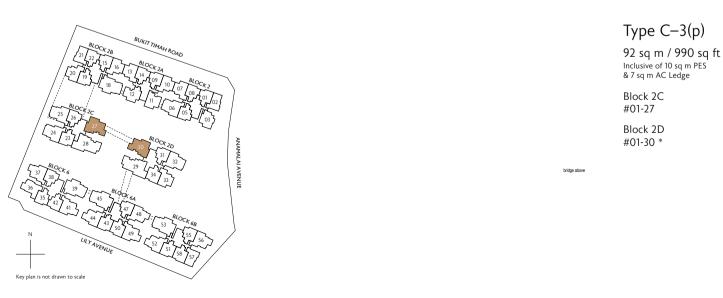
Fridge Shoe Cabinet Washer cum Dryer Storage Distribution Board

Type C–2(p)	Type C–2(h)	Type C-2	814
92 sq m / 990 sq ft Inclusive of 10 sq m PES & 6 sq m AC Ledge	92 sq m / 990 sq ft Inclusive of 10 sq m Balcony & 6 sq m AC Ledge	91 sq m / 980 sq ft Inclusive of 9 sq m Balcony & 6 sq m AC Ledge	BLOCK 28 21 33 15 16 17 18 10 17 18 10 18 10 18 19 10 18 10 10
Block 6	Block 6	Block 6	12 June 12 June 107 June 108 June 101 J
#01-37	#05-37	#02-37 to #04-37	Block 3C
#01-41	#05-41	#02-41 to #04-41	tridge above
Block 6A	Block 6A	Block 6A	24 Las January Borings above CK 20
#01-44 *	#05-44 *	#02-44 to #04-44 *	\ \ \ \ \ \ \ \ \ \ \ \ \ \ \ \ \ \ \
#01-48 *	#05-48 *	#02-48 to #04-48 *	8LOCK 29 (1971)
#01-49	#05-49	#02-49 to #04-49	38 739 40 34 33
Block 6B	Block 6B	Block 6B	35 44 45 46 A
#01-52 *	#05-52 *	#02-52 to #04-52 *	41 July 48 Jun 8600
#01-56 *	#05-56 *	#02-56 to #04-56*	N

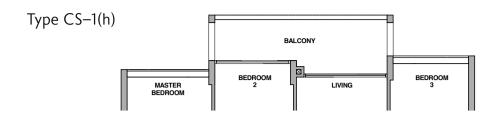
^{*} Mirror Image

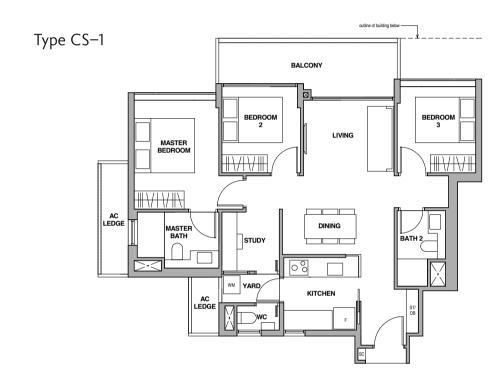






3-Bedroom + Study





Fridge Shoe Cabinet Storage Distribution Board Washer cum Dryer

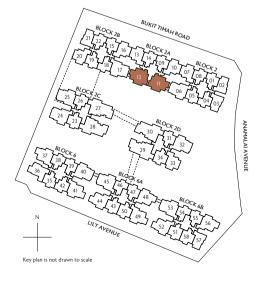
Type CS-1(h) Type CS-1

97 sq m / 1044 sq ft

97 sq m / 1044 sq ft Inclusive of 10 sq m Balcony & 6 sq m AC Ledge Inclusive of 10 sq m Balcony & 6 sq m AC Ledge

Block 2A #05-11 #05-12 *

Block 2A #02-11 to #04-11 #02-12 to #04-12 *

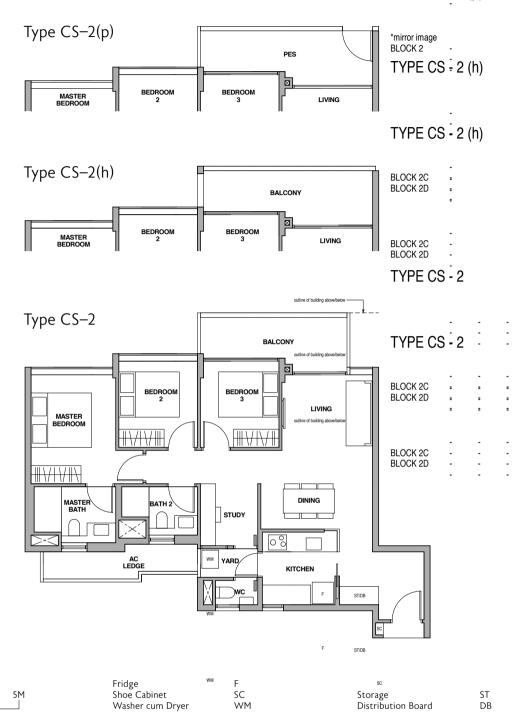


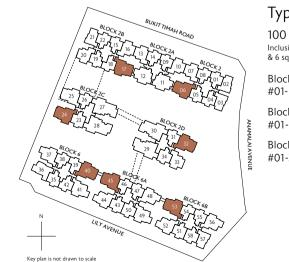
^{*} Mirror Image

-BEDROOM + STUDY 3-Bedroom + Study

-mTBEDROOM + STUDY

BLOCK 2
TYPE CS - 2 (p)





Type CS-2(h) Type CS-2(p)

Block 2 Block 2C Block 2D #01-32 *

Washer cum Dryer

100 sq m / 1076 sq ft

Block 2 Block 6 #05-06 * Block 2B #05-17 Block 2C #05-24 * #05-53

Type CS-2 Inclusive of 10 sq m Balcony & 6 sq m AC Ledge

#05-40 Block 6B Block 2D

99 sq m / 1066 sq ft

Block 2 #02-06 to #04-06 * Block 2B #02-17 to #04-17 Block 2C #02-24 to #04-24 *

Block 2D #02-32 to #04-32 * #05-32 *

* Mirror Image

Block 6

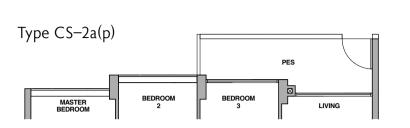
Block 6B

#02-40 to #04-40 *

#02-45 to #04-45

#02-53 to #04-53

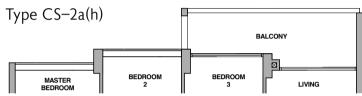
3-Bedroom + Study



-BEDROOM + TIMPLE (CSS - 22a (p)) TYPE CS - 2a (p)

TIYMPE CSS--22a(ft)) TYPE CS - 2a (h)

BB10000K22C --BLOCK 2C





TIYPECS-22a TYPE CS - 2a

BLOCK 2C - -



Fridge Shoe Cabinet Washer cum Dryer

Block 2C

Storage Distribution Board

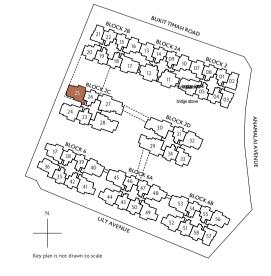
Type CS-2a(p)

100 sq m / 1076 sq ft Inclusive of 10 sq m PES & 6 sq m AC Ledge

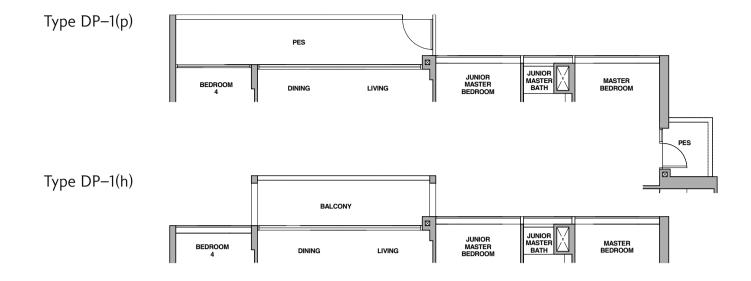
Type CS-2a(h) Type CS-2a

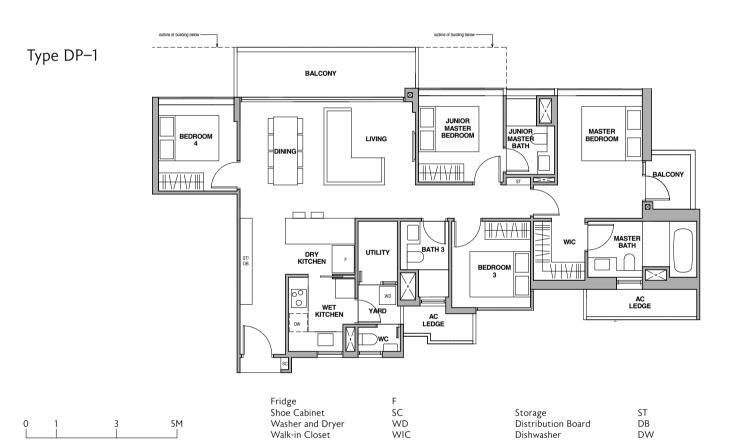
99 sq m / 1066 sq ft 100 sq m / 1076 sq ft Inclusive of 10 sq m Balcony & 6 sq m AC Ledge

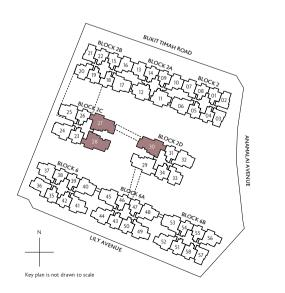
> Block 2C #02-25 to #04-25



4-Bedroom Premium







Type DP-1(p)

137 sq m / 1475 sq ft Inclusive of 17 sq m PES & 7 sq m AC Ledge

Block 2C #01-28 *

Type DP-1(h)

133 sq m / 1432 sq ft

Block 2C #02-27 to #04-27 Block 2C

Block 2D Block 2D #02-30 to #04-30 * #05-30 *

Type DP-1

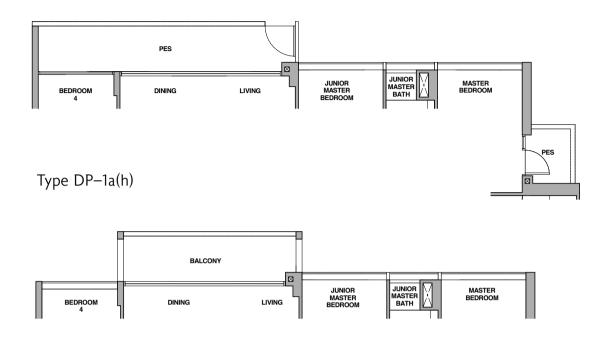
133 sq m / 1432 sq ft

Inclusive of 13 sq m Balcony & 7 sq m AC Ledge

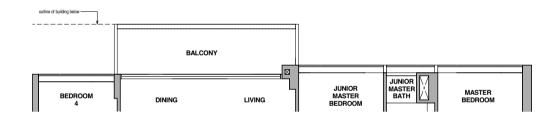
#02-28 to #04-28 *

4-Bedroom Premium

Type DP-1a(p)



Type DP-1a



 Fridge
 F

 Shoe Cabinet
 SC
 Storage
 ST

 Washer and Dryer
 WD
 Distribution Board
 DB
 0
 1
 3

 Walk-in Closet
 WIC
 Dishwasher
 DW
 L
 L
 L

Type DP-1a(p)

137 sq m / 1475 sq ft Inclusive of 17 sq m PES

Block 2D #01-29 Type DP-1a(h)

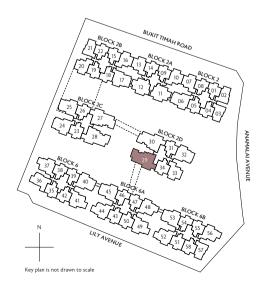
Block 2D

133 sq m / 1432 sq ft
Inclusive of 13 sq m Balcony
& 7 sq m AC Ledge

133 sq m / 1432 sq ft
Inclusive of 13 sq m Balcony
& 7 sq m AC Ledge

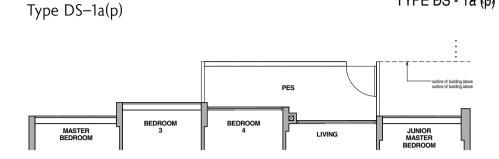
Type DP-1a

Block 2D #02-29 to #04-29

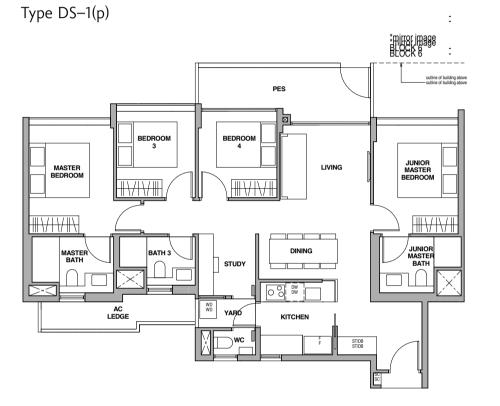


4-Bedroom + Study

=BEDROOM + STUDY TYPE BS = 1a (p)



TYPE BS = 1 (B)



0 1 3 5M

Fridge Shoe Cabinet Washer and Dryer Storage Distribution Board Dishwasher

ST DB DW

Type DS-1a(p)

117 sq m / 1259 sq ft Inclusive of 10 sq m PES & 6 sq m AC Ledge

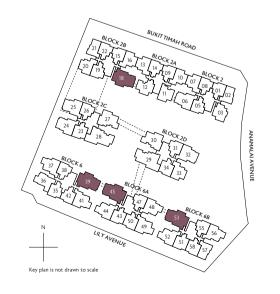
Block 2B #01-18

Block 6A #01-45 Inclusive of 10 sq m PES & 6 sq m AC Ledge Block 6 bridge above 101-39 *

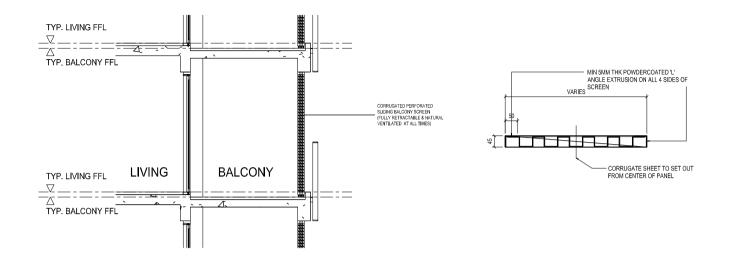
Type DS-1(p)

117 sq m / 1259 sq ft

Block 6B #01-53

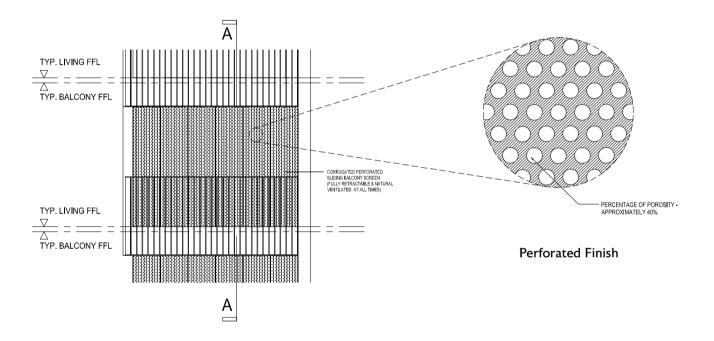


Annexure 1 Approved Balcony Screen

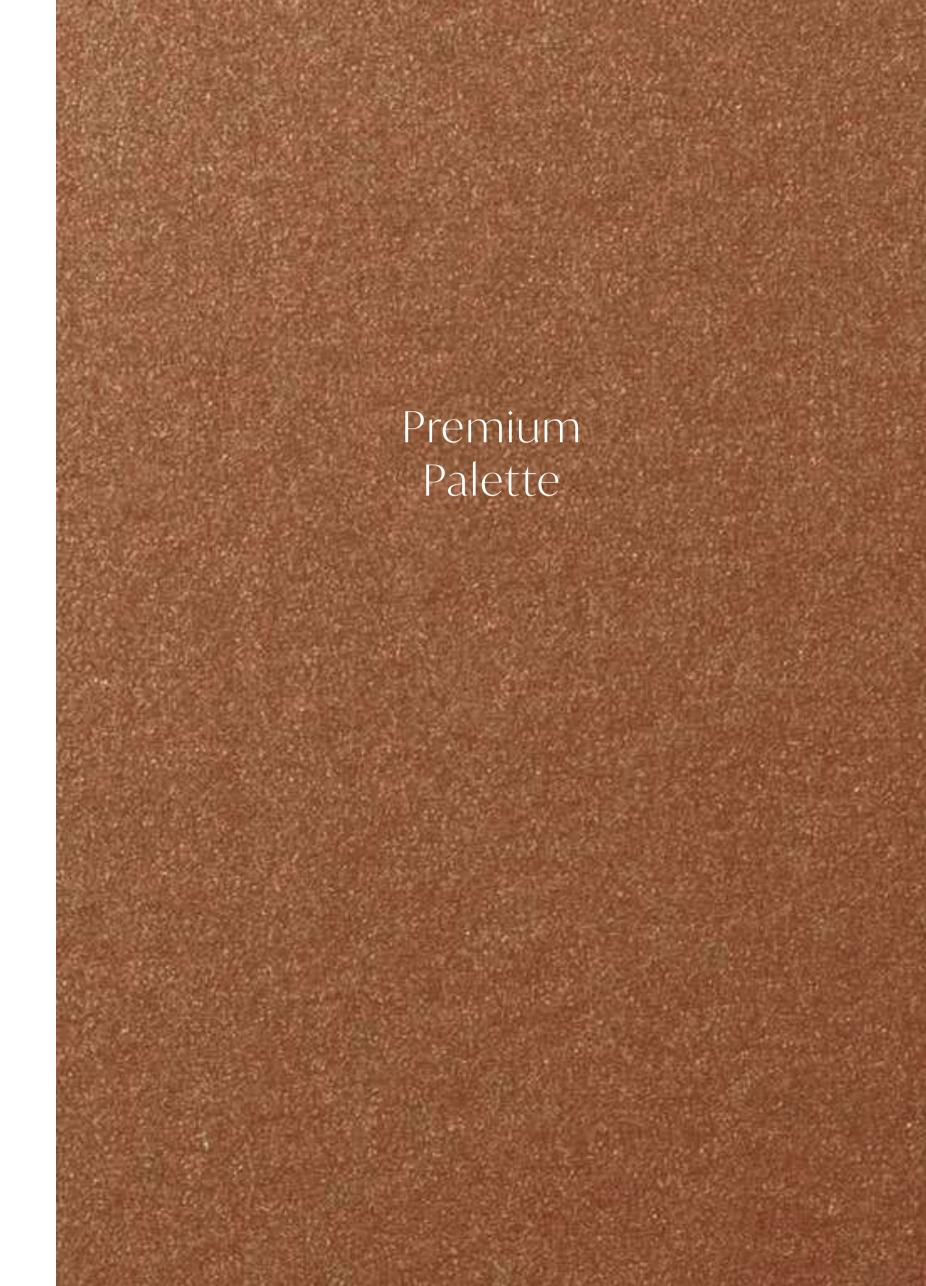


Typical Retractable Balcony Screen

Sliding Panel Detail




Typical Retractable Balcony Screen Elevation (Closed Position)




^{1.} The balcony shall not be enclosed unless with the approved balcony screen (as shown above)

The bacony shall not be choosed unless with the approved ballony set
 The installation and cost of the screen shall be borne by the Purchaser









A Sophisticated Palette

A carefully chosen material palette lends elegance to the interiors of Royalgreen. The living and dining areas come with marble flooring, while the bedrooms have timber floors. The overall look is understated, tasteful, and refined.

Premium Fittings





Kitchen Appliances

Miele


De Dietrich

Wares and Fittings



LAUFEN

Smart Home Features





Smart

Smoke

Detector

Smart

Parcel Box

Digital

Lock Set

*

Air-conditioner

Smart Intercom

The Unit will be equipped with a wireless smart home readiness hub ("wireless smart home hub") and air-conditioner ("AC") control for all fan coil unit within the Unit. The Purchaser will be responsible to (1) make arrangements with the third party vendor providing the wireless smart home hub for a one-time set up of the wireless smart home hub in connection with the use of the ACs; and (2) engage an independent internet service provider for the subscription of internet service in the Unit, if desired. The wireless smart home hub will be provided to the Unit even if the Purchaser does not intend to arrange with the third party vendor to set up the wireless smart home hub in the Unit. The make, model, brand, design and technology of the wireless smart home hub to be provided shall be subject to the Vendor's selection and market availability.

THE BUKIT TIMAH COLLECTION



Developer

Sky Top Investments Pte Ltd (UEN: 201311463R)

Developer's Licence No.
C1300

Tenure of Land

Estate in Fee Simple (Freehold)

Legal Description

Lot 04954N MK 04 at Anamalai Avenue, Bukit Timah Road, Lily Avenue

Encumbrances on the Land

Mortgage in favour of United Overseas Bank Limited

Expected Date of Vacant Possession

31 December 2022

Expected Date of Legal Completion 31 December 2025

PRIMEDISTRICT 10





While all reasonable care has been taken in preparing this brochure, the vendor and its agent(s) shall not be held responsible for any inaccuracies or omissions. All statements are believed to be correct but shall not be regarded as statements or representations of fact. Visual representations including models, drawings, illustrations, photographs, art renderings and graphic representations portray artistic impressions only and are not to be taken as representations of fact. Floor areas and other measurements are approximate only and are subject to final survey. All information, plans, specifications and visual representation are current at the time of print and are subject to changes as may be required or approved by the vendor and/or the relevant authorities. The Sale and Purchase Agreement shall form the entire agreement between the vendor and the purchaser and shall in no way be modified by any statements or representations (whether contained in this brochure or given by the vendor's agent(s) or otherwise). The vendor reserves the right to modify any part or parts of the building, housing project, development and/or any unit prior to completion as directed or approved by the relevant authorities.